


Subminiature, Radial Leaded, Time-Delay Fuses SS-5H Series









Description

- · Time-delay subminiature fuse with low breaking capacity
- Plastic cap and base, flammability UL 94V0
- Lead wire with tin-plated copper, diameter 0.6mm
- Protects against harmful overcurrents in primary and secondary applications
- Small rectangular-leaded design minimizes board space and eliminates need for additional mounting components (BK/PCS holder optional if field replacement is desirable)
- Designed to IEC 60127-3 Sheet 4 (1A 4A) and extension 5A, 6.3A

Electrical Characteristics								
Rated	1.5 xl _n	2.1 xl _n	2.75 xl _n		4 xl _n		10 xl _n	
Current	min	max	min	max	min	max	min	max
1A-6.3A	1hr	2 min	400 mS	10 Sec.	150 mS	3 Sec.	20 mS	150 mS

Agency Information

- cURus approval: Guide JDYX2, File E 19180 and Guide JDYX8, File F19180
- VDE approval: Certificate No: 40031800
- TUV approval: Certificate No: J 50190080
- CQC approval: Pending
- PSE approval: Certificate No: JET 1641-31007-1006 (1-5A); JET 1641-31007-1007 (6.3A)
- EK-MARK approval: Certificate No: SU05011-11001(1~2.5A); SU05011-11002 (3.15~6.3A)

Specifications

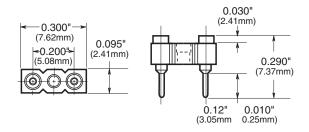
- Solderability: EIA-186-9E Method 9
- High frequency vibration: MIL-STD-202F, Method 201A
- Operating temperature: -40°C to +85°C
- Soldering heat resistance: 260°C, 10 sec. max (IEC 60068-2-20)

Ordering

• Specify product and packaging code (i.e., SS-5H-1A-AP)

PCS Mounting Socket (RoHS compliant)

Available as option. Specify catalog number BK/PCS (100 bulk in bag)



Specifications											
Catalog Number	Voltage Rating (Vac)	Interrupting Rating (amps) @ Rated Voltage (50Hz)	Typical DC Cold Resistance (Ω) [†]	Typical Melt I²t**	Typical Voltage Drop@1In (mV)‡	VDE ³	SEMKO ³	Agency A		als EK-MARK ¹	PSF ²
SS-5H-1-R	250/300	100	80.75	7.4	94.5	X*	X	Х	χ*	X	X
SS-5H-1.25-R	250/300	100	62.4	12.75	93.5	Χ*	Х	Х	Χ*	Х	Х
SS-5H-1.6-R	250/300	100	41	23	71.5	Χ	Х	Χ	Χ*	Χ	Χ
SS-5H-2-R	250/300	100	31.15	29.8	75	Χ*	Х	Χ	Χ*	Χ	Χ
SS-5H-2.5-R	250/300	100	24.30	40.3	74.5	Χ*	Х	Х	Χ*	Χ	Χ
SS-5H-3.15-R	250/300	100	16.75	67	62.5	Х	Х	Х	Χ*	Х	Χ
SS-5H-4-R	250/300	100	12.75	87	65.4	Χ	Х	Χ	Χ*	Х	Χ
SS-5H-5-R	250/300	100	7.35	120	43	Χ	Х	Χ	Χ*	Χ	Χ
SS-5H-6.3-R	250/300	100	7.40	176	59	Х	Х	Χ	Χ*	Х	Χ*

^{*} All agency approval in progress.

Data Sheet 4374 **COOPER Bussmann**

0311 BU-SB11191 Page 1 of 2

^{**} I2t Value is measured at 10In DC.

 $[\]dagger$ Typical Cold Resistance (Measured at <10% of rated current).

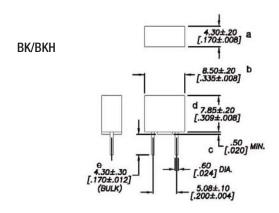
[‡] Typical Voltage Drop (Voltage drop was measured at 20°C ambient temperature at rated current).

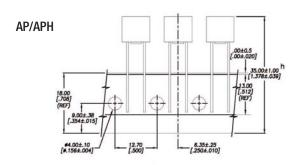
^{1. 250}Vac rating.

^{2. 300}Vac rating.

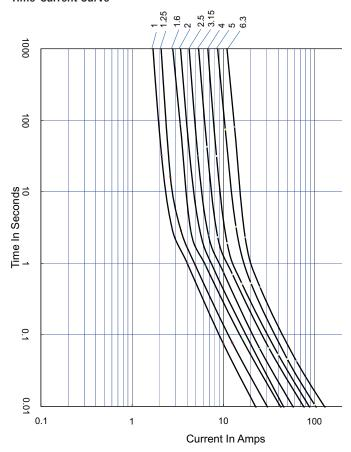
^{3. 250}Vac/300Vac rating.

Dimensions - mm (in)





Time-Current Curve



Packaging Code					
Packaging Suffix	Description				
-BK	250V, 200 fuses in polybag				
-AP	250V, 1000 fuses in a box, Ammo Pack, pitch = 12.7				
-BKH	300V, 200 fuses in polybag				
-APH	300V, 1000 fuses in a box, Ammo Pack, pitch = 12.7				

The only controlled copy of this Data Sheet is the electronic read-only version located on the Cooper Bussmann Network Drive. All other copies of this document are by definition uncontrolled. This bulletin is intended to clearly present comprehensive product data and provide technical information that will help the end user with design applications. Cooper Bussmann reserves the right, without notice, to change design or construction of any products and to discontinue or limit distribution of any products. Cooper Bussmann also reserves the right to change or update, without notice, any technical information contained in this bulletin. Once a product has been selected, it should be tested by the user in all possible applications.

Life Support Policy: Cooper Bussmann does not authorize the use of any of its products for use in life support devices or systems without the express written approval of an officer of the Company. Life support systems are devices which support or sustain life, and whose failure to perform, when properly used in accordance with instructions for use provided in the labeling, can be reasonably expected to result in significant injury to the user.

© 2011 Cooper Bussmann www.cooperbussmann.com









0311 BU-SB11191