

General Description

40 100 SMD fuse are small size, good electrical performance with reliability and quality. The unique element design provides excellent on-off and temperature cycling characteristics during use, and more heat tolerant than traditional subminiature fuses.

Description

- Ceramic body and silver plated copper terminal
- Excellent environmental integrity
- One time positive disconnect
- RoHS compliant
- Designed to UL 248-14

Electrical Characteristics

Rated Current	100%	200%
15-40A	> 4H	5-60S
50-60A	> 4H	5-240S

Specifications

Order Rate Code Curre	Rated		Breaking Capacity			Typical Voltage	Typical Melting	Typical Cold Resistance	
	Current		AC	32Vdc	72Vdc	60Vdc	Drop(mV)	I ² t (A ² sec)	$(m\Omega)$
40 100.15	15A	125Vac 250Vac 72Vdc 32Vdc	150A	1000A	500A	-	85	78	3.56
40 100.20	20A						75.0	132	2.70
40 100.25	25A						68.5	196	2.10
40 100.30	30A						68.0	225	1.70
40 100.40	40A						63.5	756	1.10
40 100.50	50A	60Vdc	250A		-	500A	45.0	3,025	0.50
40 100.60	60A						42.0	6,400	0.45

Note:

1) The current value used for calculating I2t should be within the standard range of 8-10ms..



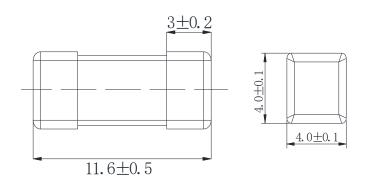




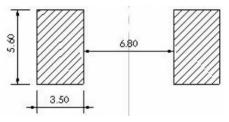


Rev.: June, 2017

Dimension (mm)



Recommended Pad Layout



Note: Minimum copper layer thickness = 100um.

Soldering Characteristics

Wave Immersion

- Reservoir Temperature: 260° C
- Time in Reservoir: 10 Seconds Maximum

Infrared Reflow

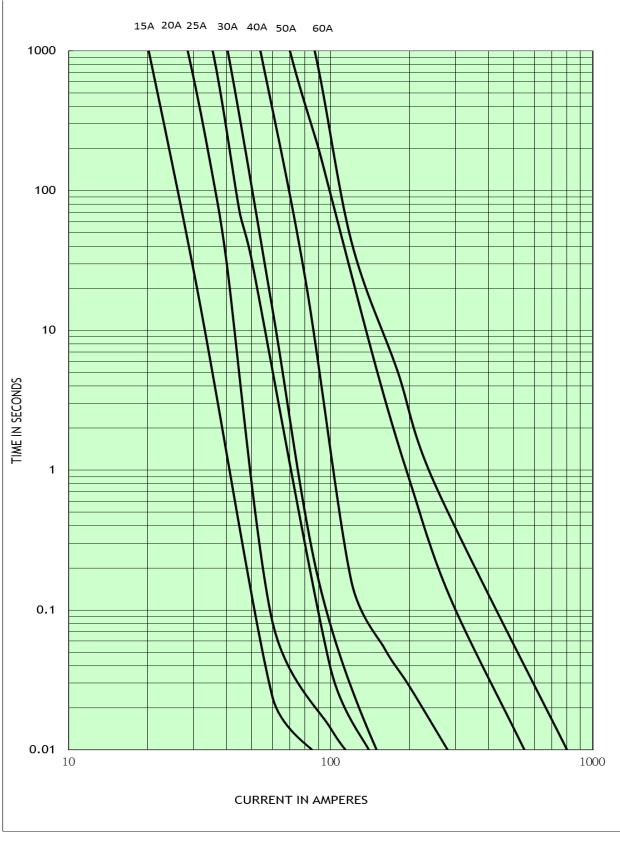
- Temperature: 260° C
- Time: 30 Seconds Maximum

Hand Soldering (not recommended)

- Maximum tip temperature: 350°C
- Maximum soldering time: 5 seconds max



Time Current Curve

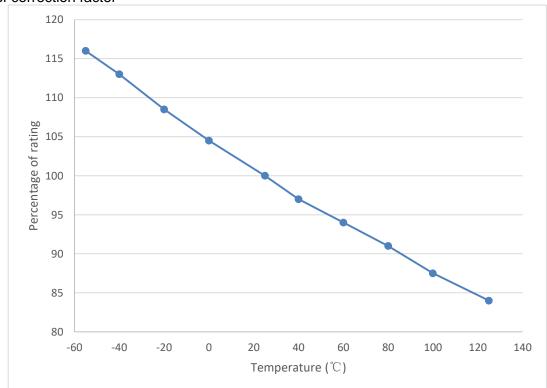






Temperature Rerating Curve

Normal Operating Temperature: $25^{\circ}C \pm 2^{\circ}C$ Operating Temperature: $-55^{\circ}C$ to $125^{\circ}C$ with proper correction factor applied. Chart of correction factor



Storage Temperature: -55 $^\circ\!\!\mathrm{C}$ to 125 $^\circ\!\!\mathrm{C}$

Package and Minimum order QTY

1500pcs fuses in tape (width 24mm) and reel (dia. 13inch).

- End of Document -

